



Description

ERS Sound is an advanced indoor environment sensor. It is enclosed in a room sensor box and is designed to be wall mounted. ERS Sound is completely wireless and powered by two 3.6V AA lithium batteries. Inside you will find internal sensors for measuring sound level, temperature, humidity, light, and motion. The sound module is always on and will detect every sound event.



Applications

- Indoor environment measuring
- Smart buildings
- Workplace management
- Room occupancy
- Sound level control in public spaces, schools, libraries etc.

Product features

- LoRaWAN Certified CM
- Sound sensor / Peak + Average
- Always on no missed sound events
- dBa filtering
- Temperature sensor
- Humidity sensor
- Light sensor
- Motion detection sensor (PIR)
- NFC for configuration
- Configuration over the air
- Discrete and minimalistic design

Device Specifications

Battery Type

Expected Battery Life

Mechanical specifications			
Weight	60 g excluding batteries / 100 g including batteries		
Dimensions	86 x 86 x 28 mm		
Enclosure	Plastic, PC/ABS		
Operating conditions			
Temperature	0 to 40 °C		
Humidity	0 to 85 % RH (non-condensing)		
Device Logging Function			
Sampling Interval	Configurable via NFC and downlink configuration		
Data Upload Interval	Configurable via NFC and downlink configuration		
Device Power Supply			

< 2 years (Depending on configurations and environment)

2 x 3.6V AA Lithium Batteries



Radio / Wireless			
Wireless Technology	LoRaWAN® 1.0.3 rev B		
Wireless Security	LoRaWAN® End-to-End encryption (AES-CTR), Data Integrity Protection (AES-CMAC)		
LoRaWAN Device Type	Class A/B/C (configurable) End-device		
Supported LoRaWAN® features	OTAA, ABP, ADR, Adaptive Channel Setup		
Supported LoRaWAN® regions	US902 – 928, EU863 – 870, AS923, AU915 – 928, KR920 – 923, RU864, IN865		
Link Budget	137 dB (SF7) to 151 dB (SF12)		
RF Transmit Power	14 dB / 20 dB (Region specific)		

Data types			
Type value	Туре	Data size	Comment
OxO1	Temperature	2	-3276.5 °C → 3276.5 °C (Value of: 100 → 10.0 °C)
0x02	Humidity	1	0 – 100 %
0x04	Light	2	0 – 65535 Lux
0x05	Motion (PIR)	1	0 – 255 (Number of motion counts)
0x07	VDD (Battery voltage)	2	0 – 65535 mV
0x15	Sound	2	Sound data, 1 byte peak / 1 byte average dB
0x3D	Debug information	4	Data depends on debug information
0x3E	Sensor settings	n	Sensor setting sent to server at startup (first package). Sent on Port+1.

Sensors

Temperature

Resolution: 0.1 °C

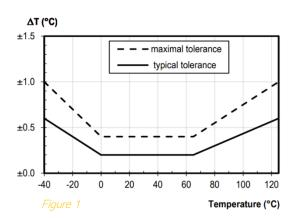
Accuracy: ±0.2 °C (See figure 1)

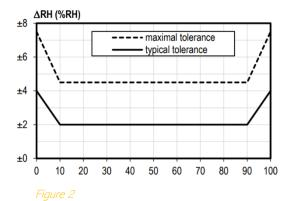


Resolution: 0.1 % RH

Accuracy at 25 °C: ± 2 % RH (See figure 2)

Accuracy of humidity over temperature: See figure 3







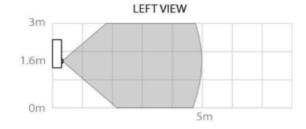
Light

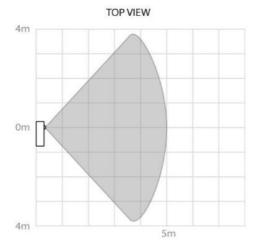
Range: 4 - 2000 LUX

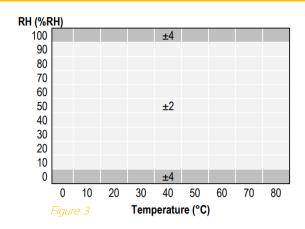
Resolution: 1 LUX

Accuracy: ± 10 LUX

Motion (PIR)







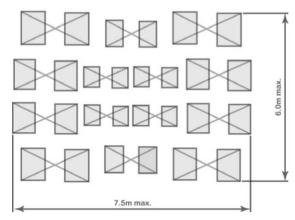


Figure 4 - Detection pattern

Note:

There is a blanking time of 30 seconds of the PIR triggering after each PIR trig and after each transmission. This is to reduce the risk of self-triggering from internal events that could disturb the high sensitivity PIR circuits.



Sound

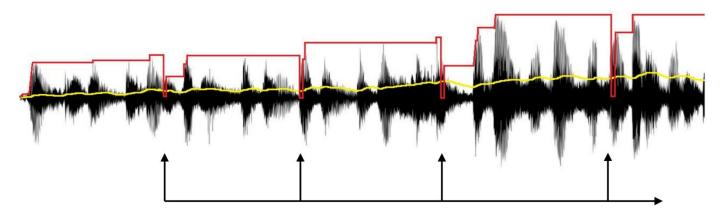
The sound sensor measures the average and peak sound pressure level with dBa filtering. It wakes and samples both signals every 10s, and does the final calculation before sending the data at the desired send interval. For large orders, sensitivity and filtering can be changed.

Average value range: 35 – 70 dBspl

Peak value range: 65 – 99 dBspl

Sound resolution: 1 dB

Sound accuracy: ±5 dB



10s sample and peak reset. For every send interval, the ERS Sound calculates total peak and average for all samples.