# UG67 LoRaWAN® Gateway



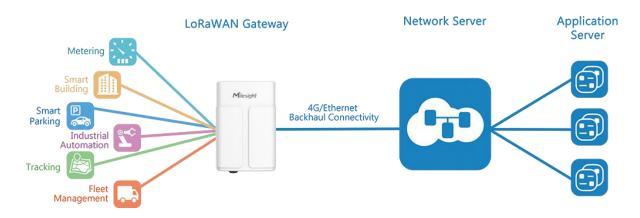
Datasheet



UG67 is a robust 8-channel outdoor LoRaWAN<sup>®</sup> gateway. Adopting SX1302 LoRa chip and high-performance quad-core CPU, UG67 supports connection with more than 2000 nodes. UG67 has line of sight up to 15 km and IP67 waterproof case, which is ideally suited to smart agriculture, smart metering and many other outdoor applications.

UG67 supports not only multiple back-haul backups with Ethernet, Wi-Fi and cellular, but also has integrated mainstream network servers (such as TTI, ChirpStack, etc.) and built-in network server and Milesight IoT Cloud for easy deployment.

## Application Example

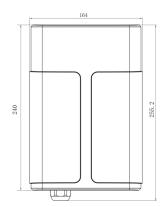


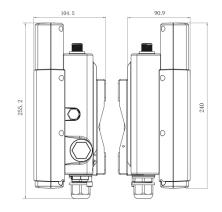
### ◆ Features

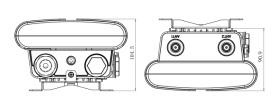
- Quad-core industrial processor with big memory
- Equip with SX1302 chip, handing a higher amount of traffic with lower consumption
- 8 half/full-duplex channels
- IP67 waterproof enclosure and industrial design for harsh environment applications
- Wall or pole mounting (optional)
- PoE or solar power supply (optional)
- Capacitor for sending alarms in case of power failure
- Multi backhaul backups with Ethernet, cellular (4G/3G) and Wi-Fi

- Devicehub and Milesight IoT Cloud provide easy and centralized management of remote devices
- Enable security communication with multiple
   VPNs like IPsec/OpenVPN/L2TP/PPTP/DMVPN
- Compatible with mainstream network servers like The Things Industries, ChirpStack, etc.
- Detect and analyze the noise level and provide intuitive diagram for deployment
- Built-in network server and MQTT/HTTP/HTTPS
   API for easily integration
- Embedded Python SDK for users secondary development
- Fast and user-friendly programming by Node-RED development tool

# ◆ Dimensions(mm)







# Specifications

Hardware System	
CPU	Quad-core 1.5 GHz, 64-bit ARM Cortex-A53
Memory	512 MB DDR4 RAM
Flash	8 GB eMMC
LoRaWAN	
Antenna	$2 \times$ Internal Antennas + $2 \times 50 \Omega$ N-Female External Connectors
Channel	8 (Half/Full-duplex)

Frequency Band	CN470/IN865/EU868/RU864/US915/AU915/KR920/AS923-1&2&3&4	
Sensitivity	-140dBm Sensitivity @292bps	
Output Power	27dBm Max	
Protocol	V1.0 Class A/Class B/Class C and V1.0.2 Class A/Class B/Class C	
Ethernet Interface		
Port	1 × RJ45 (PoE PD supported)	
Physical Layer	10/100/1000 Base-T (IEEE 802.3)	
Data Rate	10/100/1000 Mbps (Auto-Sensing)	
Interface	Auto MDI/MDIX	
Mode	Full or Half Duplex (Auto-Sensing)	
Wi-Fi Interface		
Antenna	Internal Antenna	
Standards	IEEE 802.11 b/g/n, 2.4GHz	
Mode	AP or Client mode	
Security	WPA/WPA2 authentication, WEP/TKIP/AES encryption	
	802.11b: 18 dBm +/-2.0 dBm (11 Mbps)	
Tx Power	802.11g: 15 dBm +/-2.0 dBm (6 Mbps)	
	802.11g: 15 dBm +/-2.0 dBm (54 Mbps)	
	802.11n@2.4 GHz: 14 dBm +/-2.0 dBm (MCS0_HT20)	
	802.11n@2.4 GHz: 14 dBm +/-2.0 dBm (MCS7_HT20)	
	802.11n@2.4 GHz: 13 dBm +/-2.0 dBm (MCS0_HT40)	
	802.11n@2.4 GHz: 13 dBm +/-2.0 dBm (MCS7_HT40)	
Cellular Interface (Optional)		
Antenna	Internal Antenna	
SIM Slot	1 (mini SIM-2FF)	
GPS		
Antenna	Internal Antenna	
Sensitivity	-167dBm@Tracking, -149dBm@Acquisition, -161dBm@Re-acquisition	
Position Accuracy	<2.5m CEP	
Others		
Reset Button	1 × RST	
Console Port	1 × Type-C	
LED Indicators	1 × SYS, 1 × LoRa, 1 × LTE	
Built-in	Watchdog, RTC, Timer	
Software		

Network Protocols  ARP, SNTP, Telnet, SSH, MQTT, etc.  VPN Tunnel  OpenVPN/IPsec/PPTP/L2TP/GRE/DMVPN  Firewall  ACL/DMZ/Port Mapping/MAC Binding/URL Filter  Web, CLI, SMS, On-demand dial up, DeviceHub, Milesight IoT Cloud, Yeastar Workplace Platform  Reliability  WAN Failover  App  Python SDK, Node-RED  Power Supply and Consumption  1. 1 × 802.3 af PoE input 2. 12 VDC with M12 Connector  Power Consumption  Typical 3.6 W, Max 4.8 W  Physical Characteristics  Ingress Protection  IP67  Dimensions  240 x 164 x 90.9 mm (9.45 x 6.46 x 3.58 in)  Installation  Wall or Pole Mounting  Environmental  Operating  -40°C to +70°C (-40°F to +158°F)  Temperature  Reduced Cellular Performance Above 60°C  Storage Temperature  -40°C to +85°C (-40°F to +185°F)  Ethernet Isolation  1.5 kV RMS  Relative Humidity  O% to 95% (non-condensing) at 25°C/77°F  Approvals  Regulatory  CE, FCC, RCM, TELEC, ANATEL			
ARP, SNTP, Telnet, SSH, MQTT, etc.  VPN Tunnel OpenVPN/IPsec/PPTP/L2TP/GRE/DMVPN  Firewall ACL/DMZ/Port Mapping/MAC Binding/URL Filter  Web, CLI, SMS, On-demand dial up, DeviceHub, Milesight IoT Cloud, Yeastar Workplace Platform  Reliability WAN Failover  App Python SDK, Node-RED  Power Supply and Consumption  1. 1 × 802.3 af PoE input 2. 12 VDC with M12 Connector  Power Consumption Typical 3.6 W, Max 4.8 W  Physical Characteristics  Ingress Protection IP67  Dimensions 240 x 164 x 90.9 mm (9.45 x 6.46 x 3.58 in)  Installation Wall or Pole Mounting  Environmental  Operating -40°C to +70°C (-40°F to +158°F)  Temperature Reduced Cellular Performance Above 60°C  Storage Temperature -40°C to +85°C (-40°F to +185°F)  Ethernet Isolation 1.5 kV RMS  Relative Humidity 0% to 95% (non-condensing) at 25°C/77°F  Approvals  Regulatory CE, FCC, RCM, TELEC, ANATEL	Network Protocols	PPPoE, SNMP v1/v2c/v3, TCP, UDP, DHCP, DDNS, HTTP, HTTPS, DNS,	
Firewall ACL/DMZ/Port Mapping/MAC Binding/URL Filter  Web, CLI, SMS, On-demand dial up, DeviceHub, Milesight IoT Cloud, Yeastar Workplace Platform  Reliability WAN Failover  App Python SDK, Node-RED  Power Supply and Consumption  1. 1 × 802.3 af PoE input 2. 12 VDC with M12 Connector  Power Consumption Typical 3.6 W, Max 4.8 W  Physical Characteristics Ingress Protection IP67  Dimensions 240 x 164 x 90.9 mm (9.45 x 6.46 x 3.58 in)  Installation Wall or Pole Mounting  Environmental  Operating -40°C to +70°C (-40°F to +158°F)  Temperature Reduced Cellular Performance Above 60°C  Storage Temperature -40°C to +85°C (-40°F to +185°F)  Ethernet Isolation 1.5 kV RMS  Relative Humidity 0% to 95% (non-condensing) at 25°C/77°F  Approvals  Regulatory CE, FCC, RCM, TELEC, ANATEL		ARP, SNTP, Telnet, SSH, MQTT, etc.	
ManagementWeb, CLI, SMS, On-demand dial up, DeviceHub, Milesight IoT Cloud, Yeastar Workplace PlatformReliabilityWAN FailoverAppPython SDK, Node-REDPower Supply and ConsumptionPower Input1. 1 × 802.3 af PoE input 2. 12 VDC with M12 ConnectorPower ConsumptionTypical 3.6 W, Max 4.8 WPhysical CharacteristicsIngress ProtectionIP67Dimensions240 x 164 x 90.9 mm (9.45 x 6.46 x 3.58 in)InstallationWall or Pole MountingEnvironmental40°C to +70°C (-40°F to +158°F)TemperatureReduced Cellular Performance Above 60°CStorage Temperature-40°C to +85°C (-40°F to +185°F)Ethernet Isolation1.5 kV RMSRelative Humidity0% to 95% (non-condensing) at 25°C/77°FApprovalsRegulatoryRegulatoryCE, FCC, RCM, TELEC, ANATEL	VPN Tunnel	OpenVPN/IPsec/PPTP/L2TP/GRE/DMVPN	
Management  Reliability  WAN Failover  App  Python SDK, Node-RED  Power Supply and Consumption  1. 1 × 802.3 af PoE input 2. 12 VDC with M12 Connector  Power Consumption  Typical 3.6 W, Max 4.8 W  Physical Characteristics  Ingress Protection  IP67  Dimensions  240 x 164 x 90.9 mm (9.45 x 6.46 x 3.58 in)  Installation  Wall or Pole Mounting  Environmental  Operating  -40°C to +70°C (-40°F to +158°F)  Temperature  Reduced Cellular Performance Above 60°C  Storage Temperature  40°C to +85°C (-40°F to +185°F)  Ethernet Isolation  1.5 kV RMS  Relative Humidity  0% to 95% (non-condensing) at 25°C/77°F  Approvals  Regulatory  CE, FCC, RCM, TELEC, ANATEL	Firewall	ACL/DMZ/Port Mapping/MAC Binding/URL Filter	
ReliabilityWAN FailoverAppPython SDK, Node-REDPower Supply and Consumption1. 1 × 802.3 af PoE input 2. 12 VDC with M12 ConnectorPower ConsumptionTypical 3.6 W, Max 4.8 WPhysical CharacteristicsIngress ProtectionIP67Dimensions240 x 164 x 90.9 mm (9.45 x 6.46 x 3.58 in)InstallationWall or Pole MountingEnvironmentalOperating-40°C to +70°C (-40°F to +158°F)TemperatureReduced Cellular Performance Above 60°CStorage Temperature-40°C to +85°C (-40°F to +185°F)Ethernet Isolation1.5 kV RMSRelative Humidity0% to 95% (non-condensing) at 25°C/77°FApprovalsRegulatoryCE, FCC, RCM,TELEC, ANATEL	Management	Web, CLI, SMS, On-demand dial up, DeviceHub, Milesight IoT Cloud,	
AppPython SDK, Node-REDPower Supply and Consumption1. 1 × 802.3 af PoE input 2. 12 VDC with M12 ConnectorPower Input1. 1 × 802.3 af PoE input 2. 12 VDC with M12 ConnectorPower ConsumptionTypical 3.6 W, Max 4.8 WPhysical CharacteristicsIngress ProtectionIP67Dimensions240 x 164 x 90.9 mm (9.45 x 6.46 x 3.58 in)InstallationWall or Pole MountingEnvironmentalOperatingOperating-40°C to +70°C (-40°F to +158°F)TemperatureReduced Cellular Performance Above 60°CStorage Temperature-40°C to +85°C (-40°F to +185°F)Ethernet Isolation1.5 kV RMSRelative Humidity0% to 95% (non-condensing) at 25°C/77°FApprovalsRegulatoryRegulatoryCE, FCC, RCM, TELEC, ANATEL		Yeastar Workplace Platform	
Power Supply and Consumption  1. 1 × 802.3 af PoE input 2. 12 VDC with M12 Connector  Power Consumption Typical 3.6 W, Max 4.8 W  Physical Characteristics  Ingress Protection IP67  Dimensions 240 x 164 x 90.9 mm (9.45 x 6.46 x 3.58 in)  Installation Wall or Pole Mounting  Environmental  Operating -40°C to +70°C (-40°F to +158°F)  Temperature Reduced Cellular Performance Above 60°C  Storage Temperature -40°C to +85°C (-40°F to +185°F)  Ethernet Isolation 1.5 kV RMS  Relative Humidity 0% to 95% (non-condensing) at 25°C/77°F  Approvals  Regulatory CE, FCC, RCM, TELEC, ANATEL	Reliability	WAN Failover	
Power Input  1. 1 × 802.3 af PoE input 2. 12 VDC with M12 Connector  Power Consumption Typical 3.6 W, Max 4.8 W  Physical Characteristics  Ingress Protection IP67  Dimensions 240 x 164 x 90.9 mm (9.45 x 6.46 x 3.58 in)  Installation Wall or Pole Mounting  Environmental  Operating -40°C to +70°C (-40°F to +158°F)  Temperature Reduced Cellular Performance Above 60°C  Storage Temperature -40°C to +85°C (-40°F to +185°F)  Ethernet Isolation 1.5 kV RMS  Relative Humidity 0% to 95% (non-condensing) at 25°C/77°F  Approvals  Regulatory CE, FCC, RCM, TELEC, ANATEL	App	Python SDK, Node-RED	
Power Input  2. 12 VDC with M12 Connector  Power Consumption Typical 3.6 W, Max 4.8 W  Physical Characteristics  Ingress Protection IP67  Dimensions 240 x 164 x 90.9 mm (9.45 x 6.46 x 3.58 in)  Installation Wall or Pole Mounting  Environmental  Operating -40°C to +70°C (-40°F to +158°F)  Temperature Reduced Cellular Performance Above 60°C  Storage Temperature -40°C to +85°C (-40°F to +185°F)  Ethernet Isolation 1.5 kV RMS  Relative Humidity 0% to 95% (non-condensing) at 25°C/77°F  Approvals  Regulatory CE, FCC, RCM, TELEC, ANATEL	Power Supply and Consumption		
2. 12 VDC with M12 Connector  Power Consumption Typical 3.6 W, Max 4.8 W  Physical Characteristics  Ingress Protection IP67  Dimensions 240 x 164 x 90.9 mm (9.45 x 6.46 x 3.58 in)  Installation Wall or Pole Mounting  Environmental  Operating -40°C to +70°C (-40°F to +158°F)  Temperature Reduced Cellular Performance Above 60°C  Storage Temperature -40°C to +85°C (-40°F to +185°F)  Ethernet Isolation 1.5 kV RMS  Relative Humidity 0% to 95% (non-condensing) at 25°C/77°F  Approvals  Regulatory CE, FCC, RCM, TELEC, ANATEL		1. 1 × 802.3 af PoE input	
Ingress Protection IP67  Dimensions 240 x 164 x 90.9 mm (9.45 x 6.46 x 3.58 in)  Installation Wall or Pole Mounting  Environmental  Operating -40°C to +70°C (-40°F to +158°F)  Temperature Reduced Cellular Performance Above 60°C  Storage Temperature -40°C to +85°C (-40°F to +185°F)  Ethernet Isolation 1.5 kV RMS  Relative Humidity 0% to 95% (non-condensing) at 25°C/77°F  Approvals  Regulatory CE, FCC, RCM, TELEC, ANATEL		2. 12 VDC with M12 Connector	
Ingress Protection IP67  Dimensions 240 x 164 x 90.9 mm (9.45 x 6.46 x 3.58 in)  Installation Wall or Pole Mounting  Environmental  Operating -40°C to +70°C (-40°F to +158°F)  Temperature Reduced Cellular Performance Above 60°C  Storage Temperature -40°C to +85°C (-40°F to +185°F)  Ethernet Isolation 1.5 kV RMS  Relative Humidity 0% to 95% (non-condensing) at 25°C/77°F  Approvals  Regulatory CE, FCC, RCM, TELEC, ANATEL	Power Consumption	Typical 3.6 W, Max 4.8 W	
Dimensions 240 x 164 x 90.9 mm (9.45 x 6.46 x 3.58 in)  Installation Wall or Pole Mounting  Environmental  Operating -40°C to +70°C (-40°F to +158°F)  Temperature Reduced Cellular Performance Above 60°C  Storage Temperature -40°C to +85°C (-40°F to +185°F)  Ethernet Isolation 1.5 kV RMS  Relative Humidity 0% to 95% (non-condensing) at 25°C/77°F  Approvals  Regulatory CE, FCC, RCM, TELEC, ANATEL	Physical Characteristics		
Installation Wall or Pole Mounting  Environmental  Operating -40°C to +70°C (-40°F to +158°F)  Temperature Reduced Cellular Performance Above 60°C  Storage Temperature -40°C to +85°C (-40°F to +185°F)  Ethernet Isolation 1.5 kV RMS  Relative Humidity 0% to 95% (non-condensing) at 25°C/77°F  Approvals  Regulatory CE, FCC, RCM, TELEC, ANATEL	Ingress Protection	IP67	
Environmental  Operating -40°C to +70°C (-40°F to +158°F)  Temperature Reduced Cellular Performance Above 60°C  Storage Temperature -40°C to +85°C (-40°F to +185°F)  Ethernet Isolation 1.5 kV RMS  Relative Humidity 0% to 95% (non-condensing) at 25°C/77°F  Approvals  Regulatory CE, FCC, RCM, TELEC, ANATEL	Dimensions	240 x 164 x 90.9 mm (9.45 x 6.46 x 3.58 in)	
Operating -40°C to +70°C (-40°F to +158°F)  Temperature Reduced Cellular Performance Above 60°C  Storage Temperature -40°C to +85°C (-40°F to +185°F)  Ethernet Isolation 1.5 kV RMS  Relative Humidity 0% to 95% (non-condensing) at 25°C/77°F  Approvals  Regulatory CE, FCC, RCM, TELEC, ANATEL	Installation	Wall or Pole Mounting	
Temperature Reduced Cellular Performance Above 60°C  Storage Temperature -40°C to +85°C (-40°F to +185°F)  Ethernet Isolation 1.5 kV RMS  Relative Humidity 0% to 95% (non-condensing) at 25°C/77°F  Approvals  Regulatory CE, FCC, RCM, TELEC, ANATEL	Environmental		
Storage Temperature -40°C to +85°C (-40°F to +185°F)  Ethernet Isolation 1.5 kV RMS  Relative Humidity 0% to 95% (non-condensing) at 25°C/77°F  Approvals  Regulatory CE, FCC, RCM, TELEC, ANATEL	Operating	-40°C to +70°C (-40°F to +158°F)	
Ethernet Isolation 1.5 kV RMS  Relative Humidity 0% to 95% (non-condensing) at 25°C/77°F  Approvals  Regulatory CE, FCC, RCM,TELEC, ANATEL	Temperature	Reduced Cellular Performance Above 60°C	
Relative Humidity 0% to 95% (non-condensing) at 25°C/77°F  Approvals  Regulatory CE, FCC, RCM, TELEC, ANATEL	Storage Temperature	-40°C to +85°C (-40°F to +185°F)	
Approvals  Regulatory CE, FCC, RCM, TELEC, ANATEL	Ethernet Isolation	1.5 kV RMS	
Regulatory CE, FCC, RCM, TELEC, ANATEL	Relative Humidity	0% to 95% (non-condensing) at 25°C/77°F	
	Approvals		
Environmental PoUS	Regulatory	CE, FCC, RCM,TELEC, ANATEL	
Livilolinental Rolls	Environmental	RoHS	











Support email: iot.support@milesight.com