

# **DS-1618ZJ**

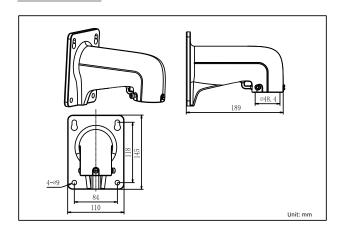
#### Short Arm Wall Mount Bracket



#### Features:

- Aluminum alloy material with surface spray treatment
- Exquisite and small design
- Design of safety rope for more convenient installation

#### **Dimension:**



## Order Model:

DS-1618ZJ

#### Parameter:

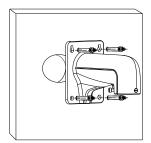
Model	DS-1618ZJ
Parameter	Short Arm Wall Mount Bracket
Appearance	Hikvision White
Range of	For speed dome wall mount
Application	•
Material	Aluminum Alloy
Dimension	110 × 145 × 189 mm
Weight	720 g (1.59 lb.)

## Notice:

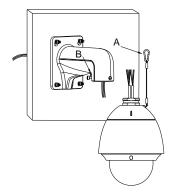
- The bracket should be installed on plat wall.
- Load capacity of pole should be more than 3 times the weight of camera and bracket.
- Load capacity of clamp is 10 kg (22 lb.).

# **Installation Step:**

① Choose appropriate wall for bracket installation

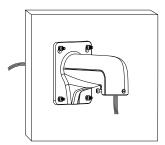


③ Tie the safety rope to hook and thread the cable

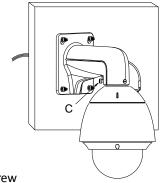


A: Safety rope B: Hook

② Thread the cable



④ Install the speed dome and screw up the set screw; installation complete



C: Set screw

Note: The actual bracket may vary from the picture above.