



Product Overview

# Content

Solutions	
Operators	3
Enterprise	4
Industrial	5
Security	6
DLB series	
Product summary (2 GHz outdoor)	8
Product summary (5 GHz outdoor)	9
Product comparison	10
LigoDLB PRO	
Product summary	12
rroduct summary	12
LigoPTP series	
LigoPTP RapidFire	13
Product summary	14
Product comparison	15
NFT series	
Product summary	18
•	
Accessories	
Product summary	19
Ligo/Maya software	
LigoWave software WNMS	21
	21
WNMS Cloud	22
WNMS Mobile	22
Installer App	23
LinkColo	22

## **Operators**

Last-mile and backhaul solutions for Internet service providers and operators



### Challenges:

No infrastructure for connectivity in rural and sub-urban areas, noisy unlicensed band and high-throughput demanding services.

### Solutions:



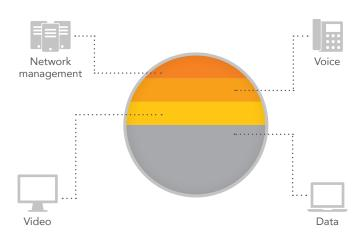
### Variety of devices

LigoWave's product line offers a wide variety of products designed to operate in point-to-point and point-to-multipoint scenarios for various distances, with differing capacities and at price levels that allow appropriate investment for each location. A choice of unique devices for different scenarios and applications provides end-users with the utmost flexibility.



### Proprietary protocols

W-Jet and iPoll maximize the performance of LigoWave's PTP and PTMP devices even in RF intense environments, to ensure higher bandwidth, higher packet per second rate, and low, stable latency with no distance limitation. Automatic channel selection and automatic transmit power control mechanisms allow avoiding noisy channels and optimizing the RF output power to maximize performance and minimize undesirable noise emissions. The reliability and solid performance of these proprietary protocols ensure service provider success.



### Advanced QoS

QoS allows prioritizing real time voice and video data and allows delivering triple play services to end users more effectively. Impressive performance results are achieved when QoS is combined with the high packet per second rate on LigoWave devices.



### Challenges:

Easy setup, high security level, different types of data transmitted over the network and long-distance high-throughput links.

### Solutions:



#### Powerful OS

The operating system embedded in LigoWave devices is straightforward and intuitive. Each device group has specifically chosen functionality that is necessary for a particular application. The fast and responsive HTML 5 user interface allows accessing wireless equipment not only with a laptop or regular PC, but also with smart phones and tablets.



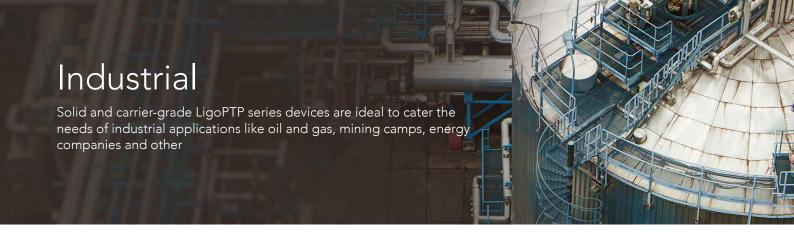
### Reliable security mechanisms

Hardware based AES 128 encryption, which is compatible with a FIPS-197 standard, allows protecting sensitive data and is suitable even for banking or governmental networks. Hidden SSID, HTTPS for secure user interface access, SSH for secure command line management and SNMP v3 for secure data collection and monitoring make LigoWave devices ideal for enterprise networks.



### High capacity links


High throughput over long distances can be achieved with high output power coupled with high gain antennas, enabling the transmission of hundreds of megabits over 50+ KM (30+ mile) links. There are multiple models equipped with professional N-connectors that can be used with a variety of external, high gain antennas to achieve remarkable results.



### Challenges:

Severe climate conditions, reliable transmission of mission critical data and security.

### Solutions:



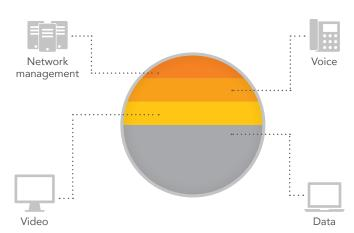
### Professional hardware design

LigoWave's hardware is designed according to specific standards that are critical for industrial applications (ATEX and others). IP-6x standard rated enclosures and professional mounting brackets make LigoWave devices the right choice for industrial applications. The integrated surge protection systems are designed to be two times higher than the top class IEC standard requirements in order to survive extreme voltage surges and lightning.



### Reliable security mechanisms

Security is an important topic for enterprise networks. Hardware based AES 128 encryption, which is compatible with a FIPS-197 standard, allows protecting sensitive data and is suitable even for banking or governmental networks. Hidden SSID, HTTPS for secure user interface access, SSH for secure command line management and SNMP v3 for secure data collection and monitoring make LigoWave devices ideal for the industrial networks.



### Quality of service (QoS)

QoS prioritizes mission critical data and LigoWave's hardware based QoS does not generate additional CPU load, thereby leaving the resources for other processes such as high speed packet handling.

## Security

High throughput, secure and reliable data transmission make LigoWave devices ideal for a real-time data transmission



### Challenges:


High capacity, reliable mission critical data transmission and a harsh weather outdoor environment.

### Solutions:



### Professional software functionality

W-Jet and iPoll allow maximizing performance of LigoWave's PTP and PTMP devices even in RF intense environments, ensuring higher bandwidth, higher packet per second rate, and low and stable latency with no distance limitation. Automatic channel selection and automatic transmit power control mechanisms allow avoiding noisy channels and optimize the RF output power to maximize performance and minimize undesirable noise emissions.



### Quality of service (QoS)

QoS prioritizes mission critical data. Security providers can set the highest priority to video data over other types of traffic to ensure the lowest possible latency and steady display of video signals.



### Professional hardware design

IP-6x standard rated enclosures and professional mounting brackets allow LigoWave devices to be installed wherever security devices need wireless connectivity. The carrier grade surge protection systems are designed to be two times higher than the top class IEC standard requirements in order to survive extreme voltage surges and lightning.



## **DLB** series

LigoWave's DLB series devices are a new generation of PTMP products dedicated for the last-mile and light backhaul applications. The software flexibility to operate in an access point or client mode makes DLB series equipment suitable for a wide range of applications in multiple markets including service providers, security companies doing video surveillance, enterprises doing hotspot installations and many more. The powerful proprietary data transmission protocol, iPoll 2, ensures smooth and solid performance in the unlicensed 2.4 and 5 GHz bands while achieving high (170 Mbps) throughput and outstanding (90,000) PPS rate, which far exceeds any of the competition. A variety of models including base-stations and client devices make this product line ideal for Internet service providers and operators running their networks in unlicensed bands. The operating system uses the latest HTML 5 technology making the UI flexible to fit to any screen size and easy to use for smooth and fast configurations. The high-quality radio design, professional hardware, a powerful and flexible operating system, and a comprehensive network management system (WNMS) are key factors for differentiating the DLB series products in the wireless broadband market.

## Product summary (2 GHz outdoor)













Product	DLB 2-90	DLB 2	DLB 2-14	DLB 2-9B	DLB Propeller 2	DLB 2-9	
Role description	Extremely cost effective base station with an integrated high gain 90° sector antenna	High power multipurpose device with 2 external N-connectors	Powerful client device with an integrated high gain antenna for mid-range links	Small size client device for high capacity short distance links	Unique client device with a mechanical antenna characteristics switching mechanism	Smallest, but yet powerful and the most cost effective client device	
			Radio				
Frequency			2.402 – 2	.492 GHz			
Channel size			5, 10, 20	, 40 MHz			
Stream			MIMO	O 2x2			
Wireless protocol			Proprietary iPoll 2 o	or standard 802.11n			
Operating mode			Point to N	Multi Point			
Max output power		31 c	lBm*		28 dBm*	28 dBm*	
Receive sensitivity at 20 MHz channel	-95 dBm +/-2 dB @BPSK -91 dBm+/-2 dB @QPSK -83 dBm +/-2 dB @16QAM -78 dBm +/- 2 dB @64QAM						
			Network				
Ethernet interface 10/100 Base-T							
Aggregated data throughput	170 Mbps						
	Antenna						
Gain	16 dBi (dual POL)	-	14 dBi (dual POL)	9 dBi (dual POL)	11 dBi (dual POL)	9 dBi (dual POL)	
Beamwidth horizontal	100 deg.	-	34 deg.	55 deg.	70 or 35 deg.	55 deg.	
Beamwidth vertical	30 deg 36 deg. 62 deg.				35 or 70 deg.	62 deg.	
Mounting							
Pole diameter	2.5 – 5 cm 3.5 – 6 cm 2 – 5 cm 3.5 – 6 cm 3 – 7 cm 2 – 7 cn 1.3 – 2.3 in 0.8 – 2 in 1.3 – 2.3 in 1.2 – 2.7 in 0.8 – 2.7						
Tilting	+10 /- 30 degrees	-	+/- 40 degrees	-	-	-	
Powering							
Method	Passive PoE; 4,5 pin (+) and 7,8 pin (-)						
Input voltage	12 – 24 V						
Power consumption	4.5 W						

<sup>\*</sup> Country dependent

### Product summary (5 GHz outdoor)













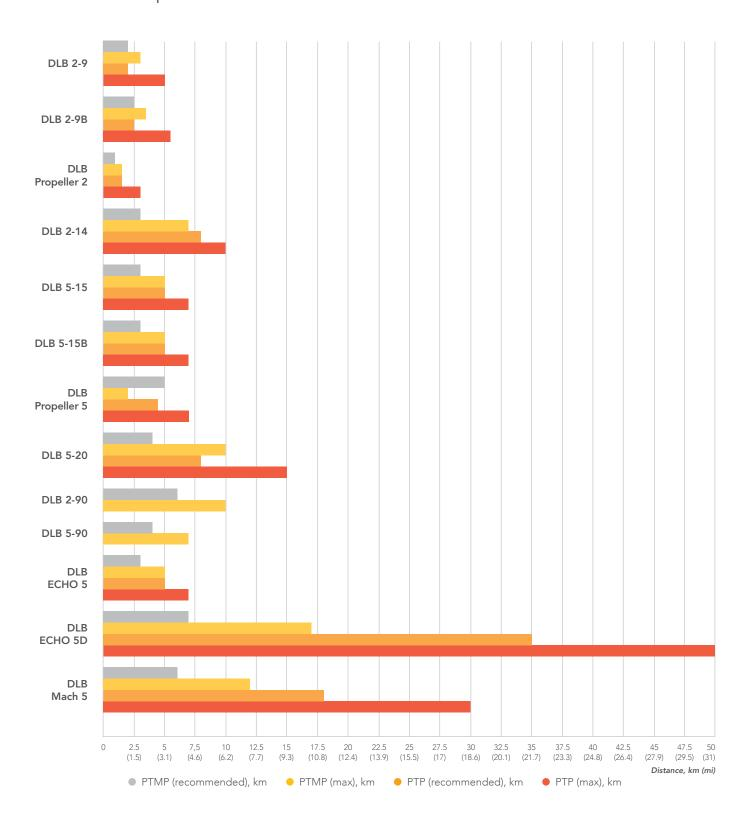




Product	DLB 5-90	DLB 5	DLB 5-20	DLB 5-15B	DLB 5-15	DLB Propeller 5	DLB Mach 5	DLB Echo 5	DLB Echo 5D
Role description	Extremely cost effective base station with an integrated high gain 90° sector antenna	High power multipurpose device with 2 external N- connectors	Powerful client device with an integrated high gain antenna for mid-range links	Small size device for high capacity short distance links	Smallest, but yet powerful and the most cost effective client device	Unique client device with a mechanical antenna characteristics switching mechanism	High capacity and high performance device ideal for mid to long range distance links	Professional wireless device suitable for short to medium distances	Long- range and high-gain wireless device suitable to use with any standard offset satellite dish antenna
				Rac	lio				
Frequency			5.150 - 5	.850 GHz (FCC	5.150 - 5.250	and 5.725 - 5.85	50 GHz)		
Channel size				5,	, 10, 20, 40 Mł	Hz			
Stream					MIMO 2x2				
Wireless protocol				Proprietary i	Poll 2 or stand	dard 802.11n			
Operating mode	Point to Multi Point								
Max output power	29 dBm*								
Receive sensitivity at 20 MHz channel	-97 dBm +/-2 dB @BPSK -93 dBm+/-2 dB @QPSK -85 dBm +/-2 dB @16QAM -75 dBm +/- 2 dB @64QAM								
				Netw	ork/				
Ethernet interface	10/100 Base-T								
Aggregated data throughput	170 Mbps								
				Ante	nna				
Gain	18 dBi (dual POL)	-	20 dBi (dual POL)	15 dBi (dual POL)	15 dBi (dual POL)	15 dBi (dual POL)	23 dBi (dual POL)	15 dBi (dual POL)	27 dBi (dual POL)
Beamwidth horizontal	90 deg.	-	10 deg.	30 deg.	30 deg.	60 or 15 deg.	7 deg.	30 deg.	6 deg.
Beamwidth vertical	20 deg.	-	10 deg.	30 deg.	30 deg.	15 or 60 deg.	9 deg.	30 deg.	6 deg.
Mounting									
Pole diameter	2.5 – 5 cm 1 – 2 in	3.5 – 6 cm 1.3 – 2.3 in	2 – 5 cm 1 – 2 in	3.5 – 6 cm 1.3 – 2.3 in	2 – 7 cm 0.8 – 2.7 in	3 – 7 cm 1.2 – 2.7 in	3 - 7 cm 1.2 – 2.7 in	5 – 7 cm 2 – 2.7 in	3 - 6 cm 1.2 – 2.3 in
Tilting	+10 /- 30 degrees	-	+/- 40 degrees	-	-	-	+45 /- 60 degrees	+/- 40 degrees	+30 / - 22 degrees
				Powe	ring				
Method		Passive PoE; 4,5 pin (+) and 7,8 pin (-)							
Input voltage	12 – 24 V								
Power consumption	4.5 W								

<sup>\*</sup> Country dependent

### Product comparison





## LigoDLB PRO

LigoWave's DLB PRO devices are made for professional wireless network providers. Rugged, IP-67 compliant enclosures and industrial grade mounting brackets make the devices ideal for outdoor deployments in any climate zone around the world. The integrated radio design occupies less tower space and eliminates RF cable / connector related failures and signal losses. A powerful hardware platform driven by a 720MHz CPU, coupled with generous memory resources, meets the demanding performance required for a high number of subscribers. The integrated surge protection greatly reduces the risk of failures in harsh climate conditions. The metal enclosure works as a back-lobe, rejecting noise when multiple base-stations are co-located on a single tower. The devices are ideal for deployments requiring superior quality and high performance in a point-to-multipoint application.

## Product summary



Product	LigoDLB PRO 2-90-16	LigoDLB PRO 2-90-19	LigoDLB PRO 5-90-17	LigoDLB PRO 5-90-20			
Description  A powerful base-station with an integrated 90° sector antenna, weather proof enclosure, metal back-lobe for improving noise immunity and a robust mounting bracket built for professionals							
Radio							
Frequency	2.402 - 2.492 GHz 5.150 - 5.850 GHz (FCC 5.150 - 5.250 and 5.725 - 5.850 GHz)						
Channel size		5, 10, 20	), 40 MHz				
Stream		MIM	O 2x2				
Wireless protocol		Proprietary iPoll3 o	or standard 802.11n				
Operating mode		Point to N	Multi Point				
Max output power		30 c	lBm*				
Receive sensitivity at 20 MHz channel	-89 dBm +/-2dB@BPSK -87 dBm +/-2dB@QPSK -76 dBm +/-2dB@16QAM -77 dBm +/-2dB@64QAM -77 dBm +/-2dB@64QAM						
		Network					
Ethernet interface	10/100/1000 Base-T						
Aggregated data throughput	180 Mbps						
		Antenna					
Gain	16	19	17	20			
Beamwidth horizontal	90 deg.	90 deg.	90 deg.	90 deg.			
Beamwidth vertical	25 deg.	15 deg.	12 deg.	8 deg.			
		Mounting					
Pole diameter	2.5 - 7.5 cm (0.98 - 2.9 inch)						
Tilting +10 degrees							
		Powering					
Method	802.3af						
Input voltage	37 - 56 V						
Power consumption	10 W						

<sup>\*</sup> Country dependent



## LigoPTP series

LigoWave's point to point equipment is known for great performance, reliability and cost effectiveness. The 5 GHz unlicensed band products are universal and suitable for a variety of vertical markets including Internet service providers, operators, enterprises, governmental organizations, industry, and security companies. State of the art RF design, powerful & dedicated CPU platforms, and an easy to use and configure operating system make the LigoPTP series equipment ideal for most PTP applications. Rugged and weather-proof enclosures, professional mounting brackets and integrated IEC standards rated surge protection ensures the reliability required for all carrier-grade wireless equipment.

## LigoPTP RapidFire

is a 5 GHz ultra high performance wireless bridge designed for performance demanding backhaul applications. The setup wizard, wireless maintenance interface and embedded tools make the installation process fast and accurate.





### Outstanding capacity

RapidFire delivers an extremely high (700+ Mbps) throughput via its unique and powerful RF design that supports up to 256QAM modulation and 31 dBi output power. Our proprietary W-Jet V protocol, specifically engineered for high performing PTP scenarios, minimizes interferences even across long distances and stabilizes latency within 2-4 ms.



### Powerful all-in-one hardware platform

LigoWave RapidFire delivers powerful performance with its new 1.2 GHz CPU dedicated for data processing and high (200,000) packets per second rate. Equipped with two Gigabit Ethernet ports, one with PoE passthrough, the unit is ideal for repeater links and fits well in highsecurity video surveillance scenarios.



### Professional design

In addition to achieving maximum performance, LigoWave focuses on delivering flexibility and ease-ofuse. The robust mounting bracket ensures survivability during high wind-load. The integrated antenna possesses a 45° rotation option which increases installation flexibility; especially advantageous in noisy spectrum areas.



### Wireless configuration interface

An internal 2.4 GHz radio allows access into the RapidFire GUI by wireless connection with any WIFI equipped device. The flexible OS provides a setup wizard and a single-side configuration feature, making link setup easy and straight forward. Essential tools like spectrum analyzer, site survey and others are included.

### Product summary









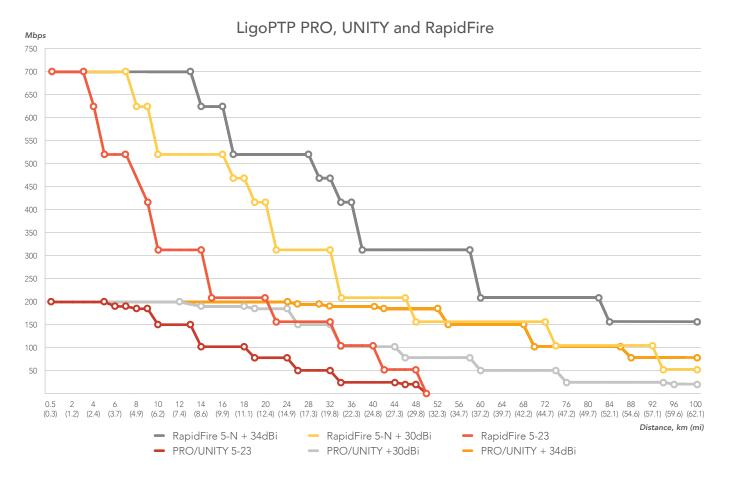
Product	LigoPTP PRO LigoPTP UNITY LigoP		LigoPTP 5-23 RapidFire	LigoPTP 620HP				
Role description	Professional unlicensed band wireless PTP link for long range backhaul applications	Professional unlicensed band wireless PTP link for long range and high performance backhaul applications	Ultra high capacity (700 Mbps) new generation PTP equipment for the unlicensed band	Professional licensed band microwave PTP link for long range and high capacity backhaul applications				
Radio								
Frequency	4.780 – 6.	.300 GHz*	4.9 - 6.1*	6, 7, 8, 10, 11, 13, 15, 18, 23, 26, 28, 32, 38 GHz				
Channel size	20, 40	) MHz	5, 10, 20, 40, 80	7, 14, 27.5, 28, 40, 56 MHz (ETSI/CEPT); 10, 20, 25, 30, 40, 50, 60 MHz (ANSI/FCC)				
Duplexing	Т	DD	TDD	FDD				
Stream	MIM	O 2x2	MiMo 2x2	SISO 1x1				
Wireless protocol	Proprietary W-Jet 2	Proprietary W-Jet 3	Proprietary W-Jet 5	Microwave radio relay				
Protection	None	1+1, 2+0	1+1***	1+1, 2+0				
Max output power	30 d	Bm**	31 dBm**	30 dBm				
Modulation schemes	BPSK, QPSK, 1	6QAM, 64QAM	BPSK, QPSK, 16-QAM, 64-QAM, 256-QAM	QPSK, 8PSK, 16QAM, 32QAM, 64QAM, 128QAM, 256QAM				
	Network							
Ethernet interface	10/100/1000 Base-T	10/100/1000 Base-T 2x 10/100/1000 Base-T		3x 10/100/1000 Base-T; 2x gigabit SFP				
Aggregated data throughput	220 1	Mbps	700 Mbps	730 Mbps				
Antenna								
Туре	Inte N-typ	1, 2, 3, 4, 6 ft dishes						
Gain		23 dBi		27 – 49 dBi				
Mounting								
Pole diameter	3 - 7 cm 1.2 – 2.7 in					5 - 11 cm 2 – 4.3 in		
Tilting	+45 / -60 degrees		+25 / -45 degrees	+/- 30 degrees				
Powering								
Method	PoE 8	02.3af	802.3af/at	DC terminal block				
Input voltage	+/- 48 VDC	+48 VDC	+/- 42 - 57 VDC	-20 to -60 VDC				
Power consumption	8 W	12 W	8.6 W	45 W (IDU + ODU)				

<sup>\*</sup>Power is lower at frequency edges

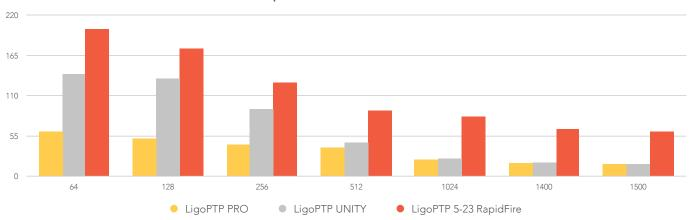
<sup>\*\*</sup> Country dependent

<sup>\*\*\*</sup>Available in future software release

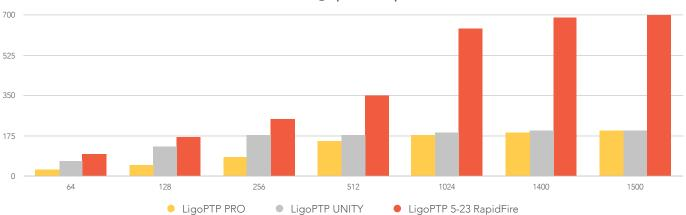
### Product comparison



### Packets per second rate, (thousands)









## Infinity series

LigoWave's Infinity series products are made for the indoor-enterprise wireless market segment. A variety of access point models, with different hardware characteristics, were designed for a multitude of deployment scenarios. Some models include multiple radios, additional Ethernet ports, wall / ceiling mount, and metal enclosures. All models include a powerful and easy-to-use operating system, captive portal management, 8 or more SSID's and remote management via LigoWave's free Wireless Network Management System (WNMS).

## Product summary









Product	NFT 2N	NFT 1Ni	NFT 1N	NFT 1N AF			
Role description	High performance dual-radio dual-band 3x3 MIMO indoor AP for medium to large size enterprise applications	High power 2.4 GHz indoor AP with two Ethernet ports and PoE pass-through for small to medium enterprise applications	2.4 GHz indoor AP with three Ethernet ports for small to medium enterprise applications	2.4 GHz indoor AP with 3 Ethernet ports and 802.3af power for small to medium enterprise applications			
		Radio					
Frequency	2.402 – 2.484 GHz; 5.170 – 5.875 GHz		2.402 – 2.484 GHz				
Channel size		20, 40	) MHz				
Stream	Dual MIMO 3x3		MIMO 2x2				
Wireless protocol	802.11a/b/g/n	802.11b/g/n					
Max output power	25 dBm (2.4G)*; 24 dBm (5G)*	31 dBm*	28 dBm				
Receive sensitivity at 20 MHz channel	-90 dBm +/-2 dB @BPSK -84 dBm+/-2 dB @QPSK -80 dBm +/-2 dB @16QAM -72 dBm +/- 2 dB @64QAM	-93 dBm +/-2 dB @BPSK -87 dBm+/-2 dB @QPSK -82 dBm +/-2 dB @16QAM -76 dBm +/- 2 dB @64QAM	-90 dBm +/-2dB@BPSK -87 dBm +/-2dB@QPSK -82 dBm +/-2dB@16QAM -76 dBm +/-2dB@64QAM				
Powering							
Method	PoE 802.3af/at; Passive PoE	Passive PoE; 4,5 pin (+) and 7,8 pin (-)					
Input voltage	48 V	12 – 24 V	12-24V	48V			
Power consumption	8 W	4.5 W	6.24 W				

<sup>\*</sup>Power is lower at frequency edges

<sup>\*\*</sup> Country dependent

### Accessories

A range of professionally designed accessories including power adapters, converters, and professional outdoor cable are available to make the installation of the LigoWave devices efficient and trouble-free.









Product	LigoPoE AC to 24V adapter	LigoPoE AC to 48V af/ at adapter LigoPoE 12-24 DC to 48V af/at converter		LigoPoE 802.3af to 24V converter		
Role description	Used to power all passive PoE devices from AC power source	Used to power standard 802.3af/at devices from AC power source	Used to power standard 802.3af/at devices from 12-24 VDC power sources (solar, wind power)	Used to power passive PoE devices from 802.3af/at power sources (PoE switches)		
Used with products	APC, LigoDLB series	LigoPTP PRO, LigoPTP UNITY, LigoPTP RapidFire, NFT 2N, NFT 3AC	LigoPTP PRO, LigoPTP UNITY, LigoPTP RapidFire, NFT 2N, NFT 3AC	APC, LigoDLB series		
Electrical specifications						
Data speed	100 Mbps	1000 Mbps	1000 Mbps	100 Mbps		
Input voltage	100 – 240 VAC, 50/60 Hz		12 – 24 VDC	37 – 57 VDC		
Output voltage	24 VDC	48 VDC	48 VDC	24 VDC		
Power	12 W	24 W	30 W	13 W		



#### Outdoor cable

LigoWave's outdoor cable is a professional Cat 5e FTP outdoor cable designed for maximum performance (1 Gbps full-duplex) and reliability. Outdoor cable is made from high quality twisted copper conductors, includes a drain wire for ESD grounding and is enclosed by a foil shield and a weatherproof jacket.



#### PoE splitter

The PoE Splitter is a passive outdoor product, which interconnects two PoE-PD devices for data transferring and powering purposes. The PoE Splitter is ideal for video surveillance and repeater applications. It has integrated ESD and surge protection, which increases service reliability.



## LigoWave software

LigoWave's proprietary operating system is a powerful, flexible and efficient software architecture that is embedded in all the devices it manufactures. Every product line has its own dedicated library of features and algorithms which are selected according to the specific requirements of each model. Tightly coupling the unique software with a variety of hardware options differentiates LigoWave from the competition. Implementation of the latest technologies, including HTML 5, is used to create an attractive and user-friendly, graphical user interface and powerful tools for simple installation and ease of management. This professional and innovative software makes LigoWave's wireless equipment a leader in the wireless broadband market.



### **WNMS**

Wireless Network Management System

WNMS is a FREE enterprise grade Wireless Network Management System. A single software solution simplifies a large number of management and monitoring tasks for network administrators. LigoWave's comprehensive network management system supports several thousands of nodes. Multiple networks may be maintained and monitored using one server. A rich feature set helps to diagnose network problems effectively, visualize networks on a map, perform scheduled firmware upgrades automatically, track states of devices, get failure alerts, and collect statistics. The Web-based system environment supports multi-user accounts. Several administrators can manage different networks on the same server, without having access to each other's equipment.





### Flexible monitoring

Monitor your network and device status. Define monitoring profiles from desirable tracking parameters.



### Get reports about your network

Define profiles for collection of SNMP based statistical data from devices and create graphical reports.



### Main task execution

Push configuration files to a device, get configurations file from a device, upgrade a firmware, get a troubleshooting file or reboot. You can run tasks immediately or schedule them according to your needs.



### Visualize network on maps

See your network and devices on maps including availability status. Inspect topology maps and create interconnections between devices according to your network structure.



### WNMS Cloud

Cloud based Wireless Network



WNMS Cloud is a new carefree way to manage your LigoWave powered wireless networks – now you can get your own dedicated WNMS server up and running in a matter of minutes!

And best of all, a trial account (limited to a maximum of 20 managed devices) is totally FREE with no registration or subscription fees.

You can try it by visiting www.wnmscloud.com



### WNMS Mobile

Monitor your network using mobile device

WNMS Mobile is an Android based client application for devices monitored by a WNMS (Wireless Network Management System) server. WNMS Mobile is designed for network operating center coordinators, maintenance staff, and support engineers.

### WNMS mobile does the following:

- Lists the availability of networks and devices
- Marks each device location on a map
- Registers the devices into WNMS. The application can use the coordinates from the Android device
- Lists all devices alerts
- Allows ToDo list for each user
- Notifies the responsible person through push notification service when a task is assigned, reassigned, completed or rejected
- Provides flexible data filtering capabilities





### Installer APP

Monitor your network using mobile device



LigoWave's Wireless Installer App is a handy application designed to simplify and speed up the wireless link installation process for the engineers working in the field. It was developed for Android based handheld devices and is intended to be used with LigoWave products, however a majority of the available features can be used with 3rd party equipment.

#### The Wireless Installer App provides the following aids:

- Finding the direction of a remote site / device on a map
- Showing of the exact location of a remote device using an integrated camera in the phone or tablet
- Reporting wireless link signal levels as audible signals coming from the handheld device (in a noisy areas a Bluetooth handset is recommended)
- Measuring link performance throughput and PPS using different packet sizes
- Configuring basic parameters required for link establishment
- Multiple options to import the coordinates: WNMS, LinkCalc, Google Earth (kmz file) and manually.



### LinkCalc

Link path analysis calculator

LigoWave's LinkCalc is a link planning tool available online. The link calculator allows equipment users to calculate link performance expectations taking into account geographical information, distance between the units, antenna height and gain, transmit power, and other factors in order to choose the most suitable product available from Ligowave's extensive product portfolio. In addition, custom calculations using other vendors' equipment specs can be used, making the LigoWave link calculator the ultimate link planning tool. This tool is offered free of charge, and users only need to register to get quick and easy access. Each user is able to create a database of links, download link calculations as PDF documents, and publish a hyperlink online so that it could be shared during the evaluation process.

You can try it by visiting https://linkcalc.ligowave.com





Copyright © 2015 LigoWave LLC. All rights reserved. LigoWave, the LigoWave logo, are trademarks of LigoWave LLC. All other company and product names may be trademarks of their respective companies. While every effort is made to ensure the information given is accurate, LigoWave does not accept liability for any errors or mistakes which may arise. Specifications and other information in this document may be subject to change without notice.